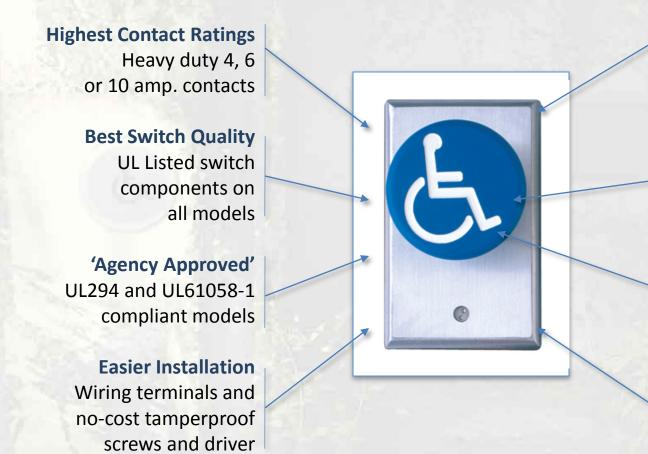


Camden Tough

Industry Leading Push/Exit Switches for Any Door Control Application

"Camden Tough"

Exceptional Product Design



Thicker Face Plates Full ¼" cast aluminum or heavy gauge stainless steel faceplates

Better Buttons

Flame and impact/vandal resistant plastic and metal


Longer Lasting Graphics Engraved and paint filled

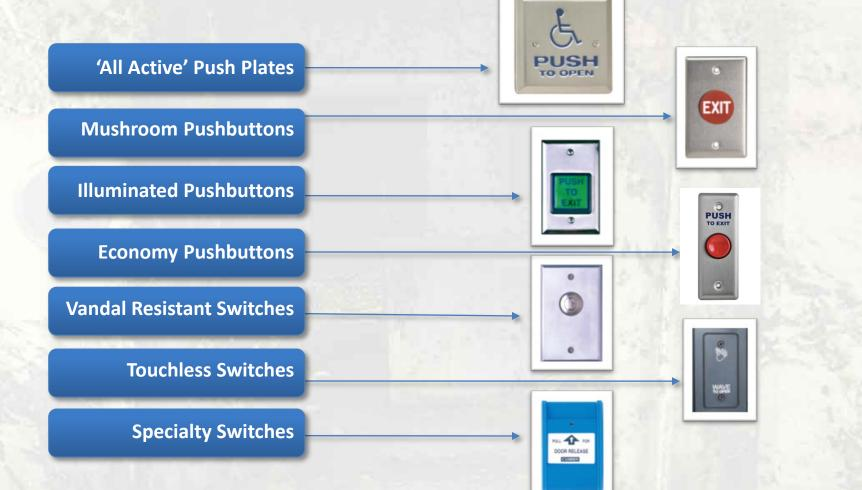
symbols and text

Complete Solutions

Full selection of mounting boxes for virtually any application

The Right Switch for Any Application!





'All Active' Push Plates



Applications

 ¹ADA compliant switches to activate automatic doors

Competitive Advantage

 Market leading quality, selection, competitive value and industry leading warranty

Options

- Contacts SPDT, DPDT
- Finishes Standard brushed stainless steel, 9 optional finishes
- Graphics Debossed and paint filled, 5 standard versions. English, French and Spanish versions.
- Custom Graphics upon request
- Weather –Resistant or water tight



CM-25 Series¹ Jamb width

CM-35 Series¹ Single gang plate



CM-2510 Series¹ Double gang, push plate and lock-out key switch



CM-2520 Series¹ Double gang, vestibule switch





CM-40 Series¹ 4 ½" Round

CM-41 Series¹ 4½"Round, Sq. back plate

CM-45 Series¹ 4 ½" Square, concealed screws

exposed screws



CM-46 Series¹

4 ½" Square,



CM-60Series¹ 6" Round

All Active Push Plate – Related Products





Camden offers a full selection of flush mount enclosures in both ABS and Stainless Steel

Lazerpoint Wireless Sw. Kits

Camden offers the widest selection of kits including (2) switches, (2) enclosures, (2) TX and (1) RX

Switch Posts

Camden bollards provide market-leading innovation, quality and values







Mushroom Pushbuttons



Applications

¹ADA compliant, highly visible and economical

Competitive Advantage

 Rugged design, wide range,
²UL294 compliance on select models. Industry leading warranty.

Options

- Button Color Red, Green, Blue
- Contacts SPDT, DPDT
- ³Adjustable Pneumatic timer
- Plates Single gang or narrow
- Plate ⁴Stainless steel or aluminum
- 9 optional custom finishes
- Graphics 7 standard options including English, French and Spanish versions.
- Custom graphics upon request



CM-400 Series ¹² 1 5/8" button, single gang, stainless steel plate



CM-500 Series ¹ 1 5/8" button, double gang, stainless steel plate



CM-4000 Series ^{1 2 3 4} 1 5/8" Button, Single gang and narrow stile aluminum plate



CM-5000 Series ^{1 2 3 4} 2 3/8" button, Single gang aluminum plate



CM-6000 Series 2 3/8" button with lock

Illuminated Pushbuttons



Applications

- ¹ADA compliance on select models
- Ideal for low light applications
- For activation of Automatic Doors or as 'request to exit' access control switch

Competitive Advantage

 Rugged design, wide range, ²UL294 compliance on select models and industry leading warranty.

Options

- Button Color Red, Green
- Plates Single gang or narrow
- Plates ⁴ Stainless steel or aluminum.
- Contacts SPDT, DPDT
- 9 optional custom finishes
- Graphics 7 standard options including English, French and Spanish.
- Custom graphics upon request



CM-30 Series^{1 2 3} 2" button, single gang stainless steel plate



CM-300 Series ² ½" x ¾" button, double gang stainless steel plate



CM-3000 Series^{1 4} 1 5/8" Button, single gang and narrow stile aluminum plate



CM-9600 Series

1" piezoelectric button, single gang or narrow, stainless steel plate, built in electronic timer

Economy Pushbuttons



Applications

- ¹ADA compliant economical models for activation of Automatic Doors.
- Heavy Duty models also ideal for a variety of industrial control applications.

Competitive Advantage

- Save money on a large selection of light and heavy-duty models.
- 3 year warranty

Options

- Button Color ⁵Red, Green
- Contacts SPDT, DPST
- ³Adjustable pneumatic timer
- Plates Single gang or narrow
- Plates ⁴Stainless steel or aluminum
- Graphics 7 standard options including English, French and Spanish.
- Custom graphics upon request



CM-150 Series¹ 1" button, with blue surface box • 🛃 🔴 🕔

Light Duty

CM- 200 Series¹ 1" button, horizontal aluminum plate



CM-250/280 Series¹ 1" button, stainless steel plate

Heavy Duty



CM-7000 Series ^{3 4 5} 1" recessed button, cast aluminum plate



CM-8000 Series ^{3 4 5} 1" extended button, cast aluminum plate

Vandal Resistant Switches



Applications

- ²UL294 compliance on select models.
- For harsh residential or industrial environments

Competitive Advantage

- Extremely durable designs and construction.
- Lifetime warranty on most models

Options

- Button Color ⁵Red, Green
- Contacts SPDT, DPDT
- Plates Single gang or narrow
- Plates ⁴Stainless steel or aluminum
- 9 optional custom finishes
- Graphics 7 standard options including English, French and Spanish.
- Custom graphics upon request





0
PUSH TO EXIT
0

CM-9000 Series ^{2 4 5} 7/8" Metal Button Cast aluminum plate CM-9200/9300 Series ^{4 5} 1" Piezoelectric button Stainless Steel plate CM-9700 Series ⁴ 2" Piezoelectric button Cast aluminum plate

Other Vandal Resistant Models





CM-9600 Series Illuminated Switches CM-7000/8000 Series Economy Switches

Sure Wave[™] Touchless Switches



Applications

- ¹ADA compliant activation of Automatic Doors
- Where public health or manual switch activation is inconvenient (healthcare, restaurants, service doors/windows)

Competitive Advantage

- Unique narrow stile model
- Choice of graphics
- 1-26" operating range with active infrared technology
- ³ 1-5 second adjustable electronic timer
- Industry leading warranty.

Options

 Impact resistant plastic or stainless steel faceplate







CM-324N¹³ Narrow Stile 1/Blank, 2/Icon, 3/Icon & 'Wave to Open' CM-324¹³ Single Gang 1/Blank, 2/Icon, 3/Icon & 'Wave to Open' CM-324W¹³ Double Gang 1/Blank, 2/Icon, 3/Icon & 'Wave to Open'



CM-324S Series ¹³ Stainless steel faceplate Single Gang 1/Blank, 2/Icon, 3/Icon & 'Wave to Open" Double Gang 1/Blank, 2/Icon, 3/Icon & 'Wave to Open'

Specialty Switches



Applications

- Pull Stations are ideal for use as a non-resettable lock over-ride switch in access control applications.
- Camden rocker switches are easily mounted under desks and counters for remote door release or other applications.

Competitive Advantage

- Wide selection
- High quality
- economy
- industry leading warranty.

Pull Stations



CM-700 Series

Blue or yellow 1 N/C, 2 N/C or 1N/O+1N/C Choice of label text; Eng., Fr. or Sp.

Rocker Switches



CM-810/820 NEMA water resistant box SPDT momentary or maintained



CM-830/840 Black plastic, economy SPDT momentary or maintained



CM-850 Beige plastic, economy SPDT momentary

All Switches - Related Products



RF Wireless

- 12 or 24V AC/DC, compatible with all automatic door operators
- Advanced 915Mhz. Spread spectrum technology does what other wireless systems can't.
- Ultra compact receiver and transmitter designs fit where other wireless products can't.
- Multi-year battery life using inexpensive 'AAA' alkaline batteries
- Exclusive low battery and stuck switch audible alerts.
- RX-92 receiver model, with two channels plus 6 operating modes, saves time and money by avoiding additional components.
- Optional plug-in receiver modules provide compatibility with other RF frequency transmitters.



All Switches - Related Products



Custom Switches

In addition to the hundreds of standard switch options available in our catalog Camden also offers free quotations, prototype samples and fast delivery of custom versions of any switch we sell.

Customization can include:

- Company logo
- Unique text message
- Alternate stainless steel or cast aluminum faceplates
- Architectural finishes
- Contact type
- Number of contacts
- Unique push button/key switch combinations
- Volume switch packages including mounting boxes and/or wireless devices









"Camden Tough"

Camden Exclusive Product Warranty



3yr. Warranty All Switches **Lifetime Warranty** Vandal Resistant Models



2 for 1 Replacement If shown to be manufacturer defect!